The SnailWorks Analytics Tool





The SnailWorks Analytics Tool provides users with aggregated reporting on postal performance including all mail tracked across the entire SnailWorks platform.



SNAILWORKS ANALYTICS REORTS

SCF TO STATE MAP & REPORT

SCF TO ZIP3 MAP & REPORT

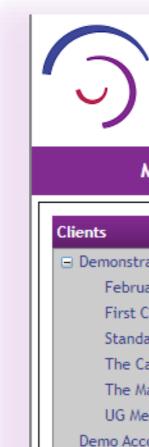
PERFORMANCE BY WEEK

PERFORMANCE BY STATE

10

LOCATE THE ANALYTICS FUNCTION

Locate the Analytics tab on your SnailWorks dashboard. The dropdown menu provides you with four (4) options.

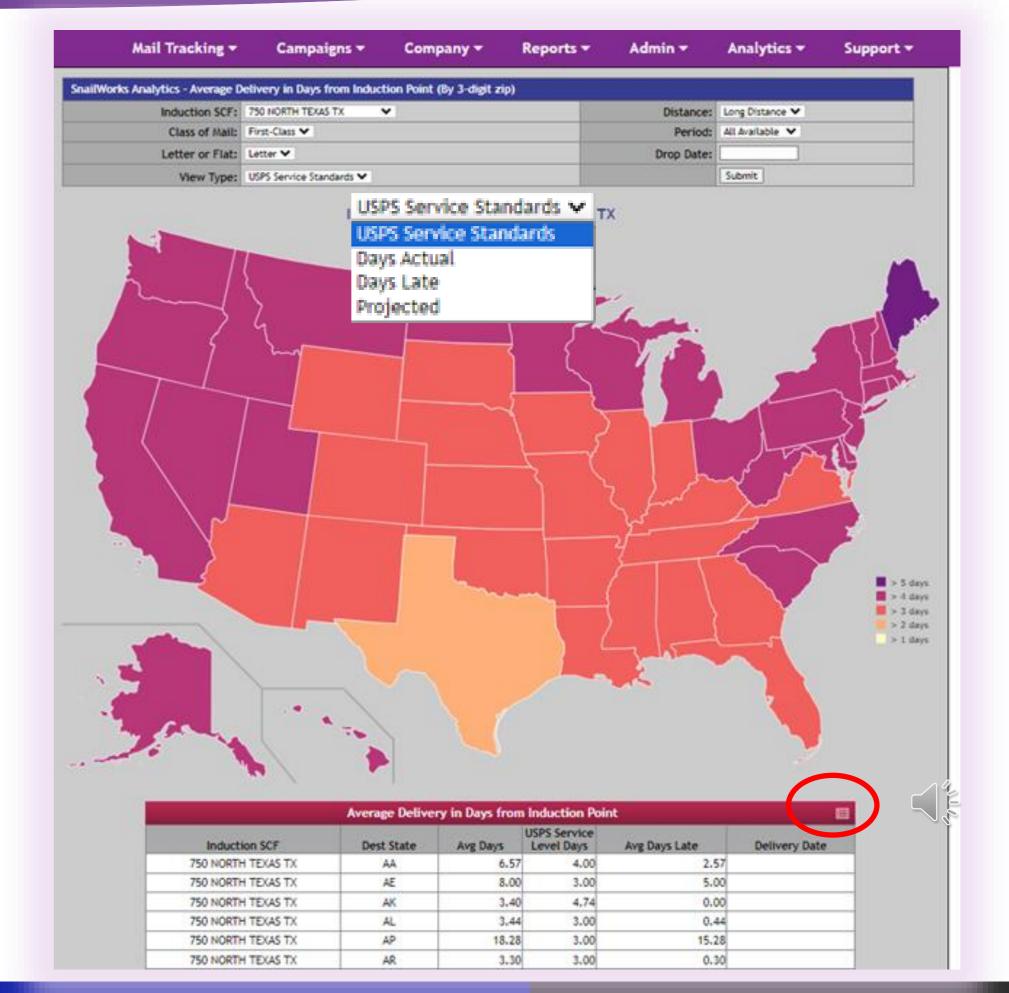


SOALLORKS Direct Mail Insights & Solutions				Subscribe to E-Newsletter Contact Us Sign-Out E S55-MySnail (855-697-6245)		
Mail Tracking 🔻	Campaigns	s 👻 Company 🔻	Reports 🔻	Admin 🔻 🌔	Analytics 🔻	Support 🔻
		N	Aail Tracking Clien	t Summary		/ 🤇 📖
ration Account	Account Id	Company Name		Job Cnt Split Cn	t Total Mailed Qty	Total Tracked Qty
uary 10, Webinar	11200	Demonstration Account				SWAdm
Class Delivery Job	16936	February 10, Webinar First Class Delivery Job Standard Rate Account The Catalog Company The Mailing Group		An	Analytics 🔻	
ard Rate Account	11204					
atalog Company	11205			SCF to State Map		
lailing Group	15921					
eeting 23	13810					
count	18663	UG Meeting 23		SCF t	o Zip3 Maj	р
				Porfe	ormance by	/ Wook
				rent	mance by	meen
				Perfo	ormance By	y State Map



SCF TO STATE MAP AND REPORT

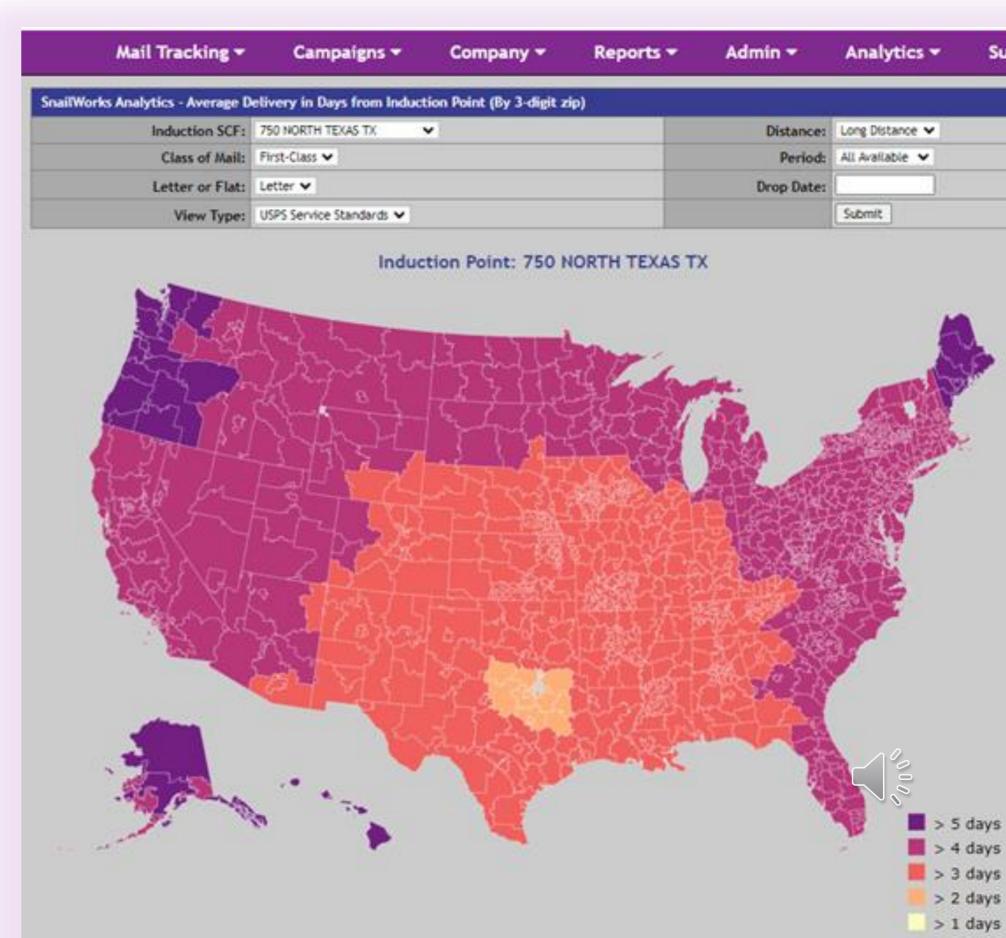
The SCF to State report allows users to select an induction SCF and view average days for delivery to each state. Users have the option to select mail class and piece type of mail as well the period of time for Download the data as a CSV measurement. file by clicking the download button!





SCF TO ZIP3 MAP AND REPORT

The SCF to Zip3 report allows users to select an induction SCF and view average days for delivery to each three digit zip. Users have the option to select mail class and mail piece type as well the period of time for measurement.



SNAIL**WORKS**

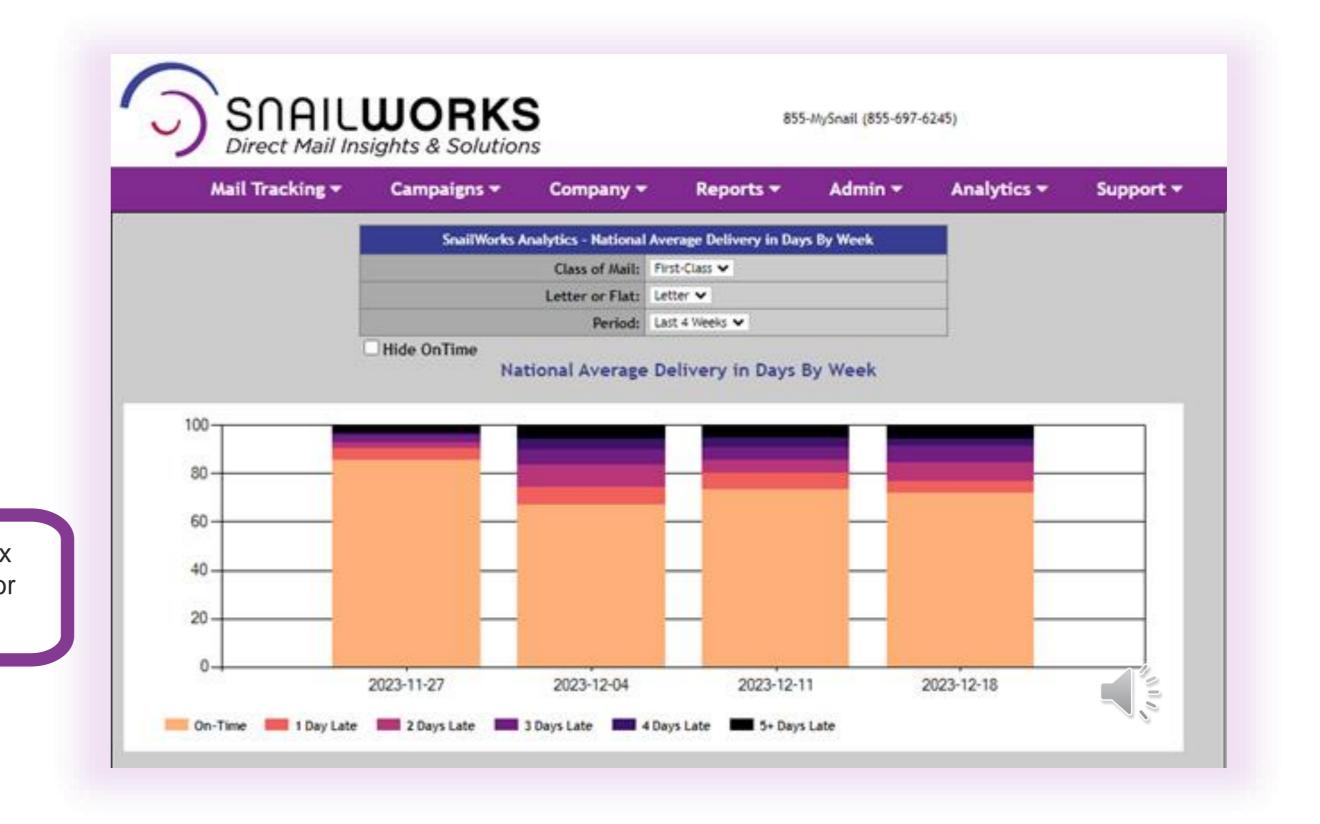


Support •

PERFORMANCE BY WEEK

The Performance by Week report allows users view how much mail is delivered on time as well as number of days for late mail. Users have the option to select mail class and mail piece type as well the period of time for measurement.

Click the Hide on Time box to see only percentages for late mail.



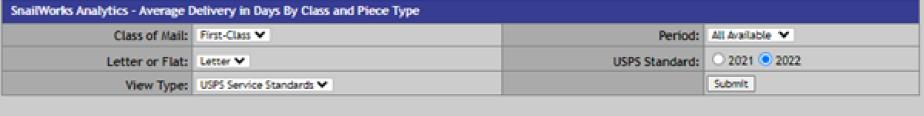


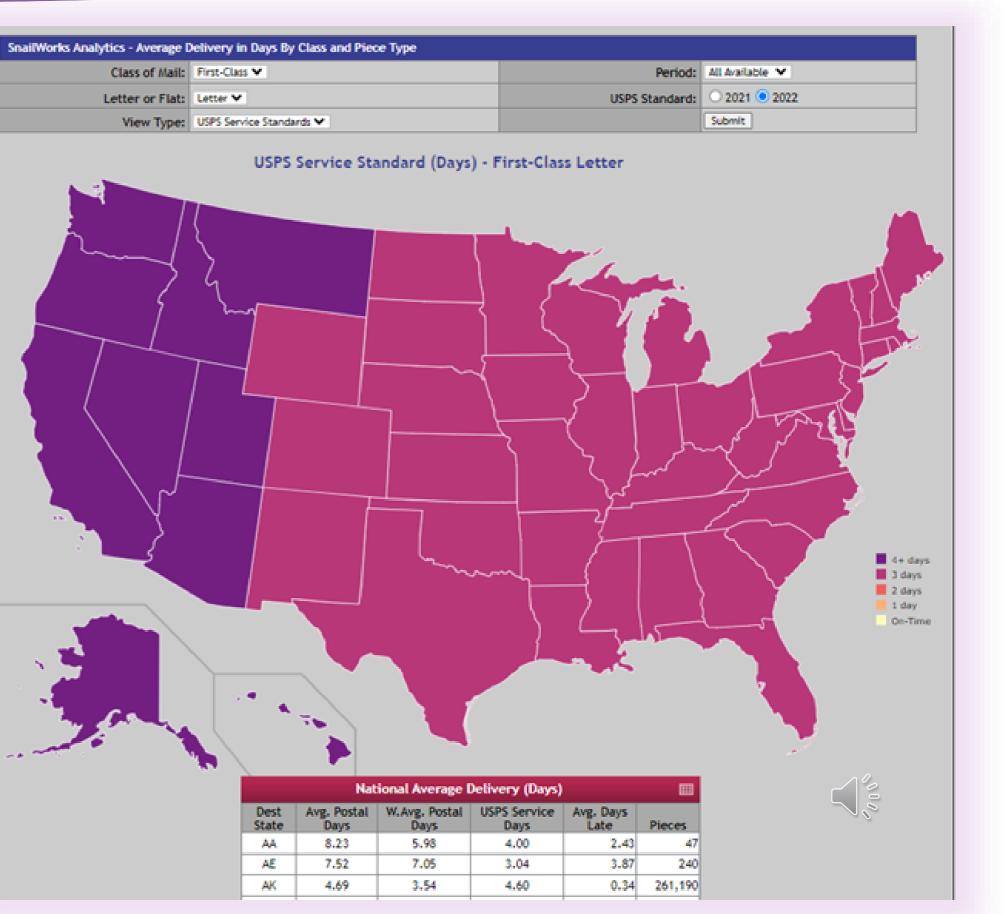
PERFORMANCE BY STATE

The Performance by State report provides data on the average number of days mail is taking to deliver by state and the average number of days for late mail. Users select mail class and mail piece type as well the period of time for measurement.

> This report also provides number of pieces in the sample.









ANALYTICS REPORTING

SELECT YOUR REPORT

SELECT THE TYPE OF MAIL

SELECT YOUR GEOGRAPHY

DOWNLOAD AND SHARE REPORTS

REPORT FORMAT

Each report provides unique views of how mail is traveling over a user defined period of time.

CLASS AND LETTERS/FLATS

Reporting is provided for first class and marketing rate as well as letters and flats – you chose which you want to report on.

INDUNCTION POINT AND DESTINATION

Chose where your mail will enter the postal system and receive reporting for the destinations for which you are sending.

MOST REPORTS DOWNLOAD AS CSV

Easy to share with co-workers and clients.



QUESTIONS?

We love to hear from our clients!





customerservice@snailworks.com



Phone: 855-697-6245



3 North Court Street, Suite 2A Frederick, MD 21701



snailworks.com